

November 2021 technet GmbH, Pestalozzistraße 8, 70563 Stuttgart, Germany

### Contents

1	Installing	2
	-	
2	System Requirements	2
3	Licensing	2
4	EasyShell	2
5		
6	BeamEditor	
7	Program CabVol	4
8	Program Sphere	6
9	EasyTailor	
10	, GED	
	FormEdit	



November 2021 technet GmbH, Pestalozzistraße 8, 70563 Stuttgart, Germany

### 1 Installing

- Please note that installing Easy Release 2022 will not overwrite an older (2021, 2020, ...) existing
  installation of Easy. You can use Easy 2022 and an older release of Easy on the same computer.
- Easy Release 2022 requires a new password!

### 2 System Requirements

Operating systems:

- Windows 11 (current service pack) 64-bit
- Windows 10 (current service pack) 64-bit
- Windows 8.1 (current service pack) 64-bit
- Windows 8 (current service pack) 64-bit
- Windows 7 (current service pack) 64-bit

#### Minimum Hardware:

• A graphic card with an OpenGL accelerator is strongly recommended.

### 3 Licensing

Easy2022 requires the latest drivers for the protection plug. If you receive the following error message when starting the program, you must install the provided Sentinel driver on your computer and, if necessary, on a license server.



### 4 EasyShell

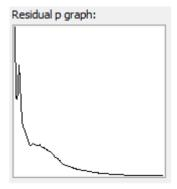
Settings dialog for program Repgen.



November 2021 technet GmbH, Pestalozzistraße 8, 70563 Stuttgart, Germany

### 5 Digital wind tunnel - EasyDWT


- Log file EasyDwt.log in Easy project folder
- Residual graph for residual p



- Option: first order discretization scheme for U (more stable but less accurate calculation)
- Resume the solver: Continue the calculation with changed parameters
- Run-out length factor: Influences the size of the area in lee side of the buildings
- Min/max refinement: Reduces cells count on surfaces



- Larger transition area between refinement steps.
- Relaxation factors (can be lowered if residuals break out)



Mean pressure: Create mean results from non-stable simulations

Mean pressure	Iter:	50
---------------	-------	----



November 2021 technet GmbH, Pestalozzistraße 8, 70563 Stuttgart, Germany

- Completion of the missing triangles is optional
   Complete missing triangles
- Matching tolerance between OpenFoam an Easy mesh can be set
   Matching threshold:
- Better integration in EasyShell: Modifies LOAD.INP and LOAD.STA

### 6 BeamEditor

New load type: buoyancy


Buoyancy	P0:	1.00000C dP:	1.000000	1.0000
	Pkt-No:		Inly below	

Considers the buoyancy load depending on the height.

### 7 Program CabVol

The CabVol programme is used to connect a cable or an entire cable net with a membrane. The cable net is usually only connected to the membrane with lugs, which means that all elements of a cable receive the same force in every load case. In the case of a cable net, this naturally applies to the cable elements between the nodes.

The same cable forces are realised with the help of a rol-file; in the rol-file, a cable element with 3 points and 2 cable elements always ensures the same forces in the two sections of cable and thus, in the case of continuous rol-elements, the same force results in the entire cable.



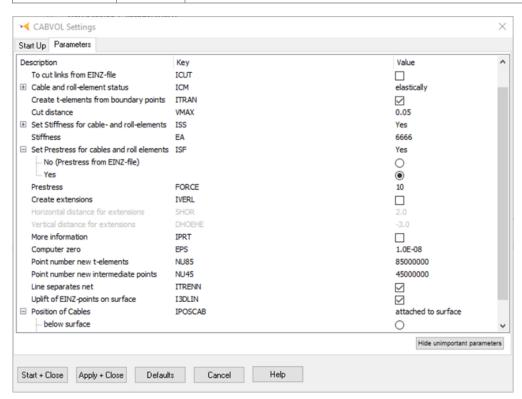
Membrane surface with a cable and rol-elements



November 2021 technet GmbH, Pestalozzistraße 8, 70563 Stuttgart, Germany

#### New input parameters in CabVol:

Parameter	Setting	Description
ISS	yes	All cable and rol-elements are given the stiffness EA.
ISS	no	All cable and rol- elements retain their stiffness from the EINZ-files.
ISF	yes	All cable and rol-elements get the prestress FORCE.
ISF	no	All cable and rol- elements retain their prestress from the EINZ-files.
NU85		Point numbers for the new T-elements.
NU45		Point numbers for the new intermediate points
ITRENN	yes	The membrane surface is made 'deformable' (in a sense, separated) at the ropes to obtain realistic deformations. The presence of an angle file is important, because the angular sizes are also affected by the 'separation'.
ITRENN	no	Without separation.
I3DLIN	yes	The plane points of the EINZ-file are placed perpendicular to the surface.
I3DLIN	no	If the points of the rope net are already on the surface it is not necessary.
IPOSCAB	Attached to surface	This method is automatically applied to the programmes Statik, StatikD, Volstan and VolstaD. Only in the Beam and Beamd programmes does this parameter have an effect. Be careful when using it: the cables can also fall down if they are placed on the wrong side of the membrane.





November 2021 technet GmbH, Pestalozzistraße 8, 70563 Stuttgart, Germany

## 8 Program Sphere

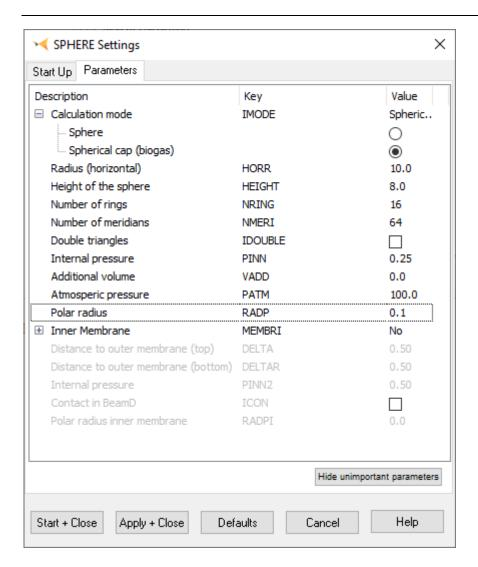
The Sphere program generates spheres or spherical calottes purely parametrically. It is used especially for the generation of biogas domes.

The Sphere program has the following input parameter:

Parameter	Description
IMODE	Calculation mode (full sphere or spherical calotte).
HORR	Radius of the spherical calotte (generally this is not the radius of the sphere).
HEIGHT	Height of the dome.
NRING	Number of latitude circles.
NMERI	Number of longitudinal circles (meridians).
IDOUBLE	Single or double triangles.
PINN	Operating internal pressure.
VADD	Additional volume.
PATM	Atmospheric pressure.
RADP	Radius of the polar ring.
MEMBRI	With or without inner membrane.



November 2021 technet GmbH, Pestalozzistraße 8, 70563 Stuttgart, Germany

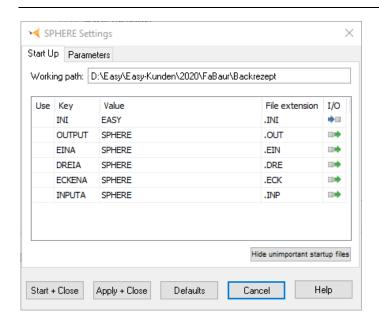


The Sphere program writes the data files, as can be seen below:

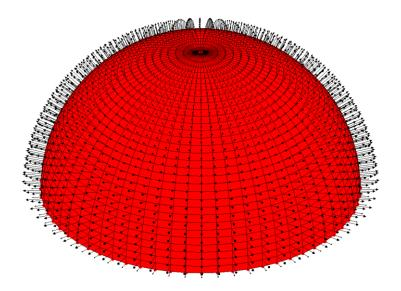
File name	Description
Sphere.ein	Structure
Sphere.dre	Corresponding triangles.
Sphere.eck	corresponding polylines.
Sphere.inp	Input for the static calculation (internal pressure, volume, p*V).
Sphere.las	Internal pressure loads.



November 2021 technet GmbH, Pestalozzistraße 8, 70563 Stuttgart, Germany



Below you can see the result of a sphere calculation in the graphical editor GED. Above it was said that this task is to be assigned to the first method. This can now be easily checked by calculating a form finding with the external internal pressure loads. The result of this calculation corresponds exactly to the geometry Sphere.ein.



Biogas dome with internal pressure loads

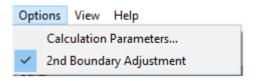
Thus, the following control can be calculated. Start Fofin with Sphere.ein and Sphere.las. Fofin.ein and Sphere.ein are identical.



November 2021 technet GmbH, Pestalozzistraße 8, 70563 Stuttgart, Germany

## 9 EasyTailor

- Main menu changed: "Calculation Parameter..." is now in "Options"
- "Second Boundary Adjustment": Repeats the boundary adjustment after the compensation.
   In the case of large compensation and rotated strips, this option can be useful to obtain equal boundary lengths.



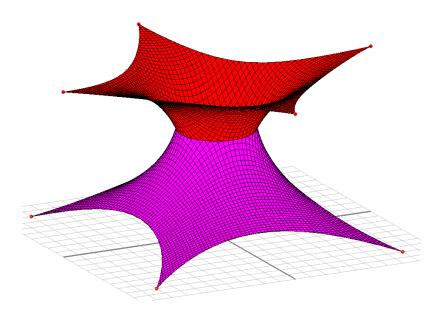
### **10 GED**

New menu item "File/Add/Angle File..."

### 11 FormEdit

Associated Boundaries

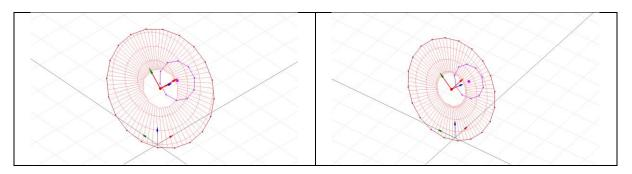
A boundary can be assigned more than one time in the new version. This means that structures like the one shown in the picture are now possible. The middle ring is associated with the upper and lower boundary and is in force equilibrium.





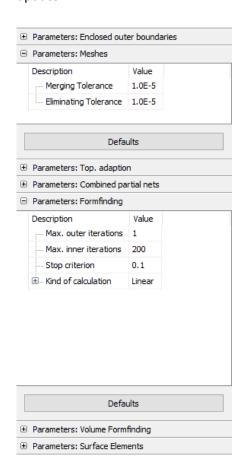
November 2021 technet GmbH, Pestalozzistraße 8, 70563 Stuttgart, Germany

Mesh generation with associated boundaries
 In the previous version, the radial mesh was calculated incorrectly in the case of decentered centers of gravity. This error has been corrected (wrong on the left, correct on the right).



• Calculation Parameters

The parameters for the calculation programs have been extended or cleaned up. In addition, a calculation is now started after changing a parameter depending on the setting "Edit/Automatic update".





November 2021 technet GmbH, Pestalozzistraße 8, 70563 Stuttgart, Germany

## 12 Brep2Easy

Improvements in cut calculation (mesh – boundary line).